
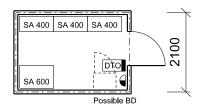


SCHEDULE AREA

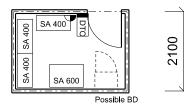
6m²

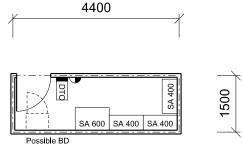
SCHOOL TYPE KEY LEARNING / SUPPORT AREA ROOM / SPACE TYPE / ID Secondary Special Education Learning Unit (IO/IS/P) GLS Store Room - Special Education Type 2 - HS430.20











| ID | QUANTITY |
|-------|----------|
| SA400 | 3 |
| SA600 | 1 |

Furniture quantities are indicative and are related to the floor plan indicated. Actual furniture selection and quantities will be dependent on the approved design, specific school needs, student ages, student capabilities and their teachers.

REVISION DATE 12 DECEMBER 2013 The information on this sheet once printed/exported is classed as an uncontrolled copy. The currency of the information should be checked by visiting the EFSG website prior to using the information for any purposes.

1:100 @ A4 [

4m